Investor Presentation

13th November 2023







DISCLAIMER

NOT FOR RELEASE, PUBLICATION OR DISTRIBUTION, IN WHOLE OR IN PART, DIRECTLY OR INDIRECTLY, IN OR INTO THE UNITED STATES, CANADA, JAPAN, OR THE REPUBLIC OF SOUTH AFRICA OR ANY OTHER JURISDICTION IN WHICH IT WOULD BE UNLAWFUL TO DO SO.

The information contained in this confidential document (the "Presentation") relating to Team Internet Group plc (the "Company") has been prepared by the Company") has been prepared by the Company") has been prepared by the Company or other equivalent offering document under the securities laws of any jurisdiction.

This Presentation has not been approved by an authorised person within the meaning of the Financial Services and Markets Act 2000 ("FSMA"). Reliance on this Presentation for the purposes of engaging in any investment activity may expose an individual to a significant risk of losing all the assets invested.

The information contained in this Presentation is being supplied to a very limited number of persons for information purposes only. This Presentation is not an offer or invitation or solicitation of any offer to acquire securities of the Company, nor does it form a prospectus or part of any invitation or inducement to engage in investment activity (within the meaning of section 21 of FSMA).

This Presentation is directed at persons in member states of the European Economic Area ("EEA") who are qualified investors within the meaning of Article 2(1)(E) of the Prospectus Directive 2003/71/EC), as amended and in the United Kingdom to (a) persons who have professional experience in matters relating to investments and who fall within the category of person set out in Article 19 of the Financial Services and Markets Act 2000 (Financial Promotion) Order 2005 (the "Order") or (b) high net worth companies within the meaning set out in Article 49 of the Order. On the basis that the Presentation is issued to and directed solely at the persons referred to above, this Presentation is exempt from the general restrictions on the communication of invitations or inducements to enter into investment activity and has therefore not been approved by an authorised person as would otherwise be required by section 21 of FSMA.

The shares in the capital of the Company have not been and will not be registered under the US Securities Act of 1933, as amended (the "US Securities Act"), or under any securities laws of any state or other jurisdiction of the United States only to a limited number of institutional "accredited investors" under Rule 501(a)(1), (2), (3) or (7) under the US Securities Act and in compliance with any applicable securities laws of any state or other jurisdiction of the United States or (2) outside the United States to, or for the benefit of, any person other than a US Person (as defined in Regulation S under the US Securities Act. "US Person") in accordance with Regulation S of the US Securities Act. This Presentation and any other related documents should not be distributed, forwarded to or transmitted in or into the United States or to any US Person other than to Institutional Accredited Investors in compliance with US federal and state securities and Exchange Commission (the "SEC") nor any state securities commission or other US regulatory authority has approved of the shares or passed upon or endorsed the merits of the offering of the shares or the adequacy or accuracy of this Presentation. Any representation to the contrary is a criminal offence in the United States.

Neither this Presentation nor any copy of it may be (a) taken or transmitted into Australia, Canada, Japan, the Republic of South Africa or their territories or possessions; or (b) distributed to any individual outside Australia, Canada, Japan or the Republic of South Africa who is a resident thereof in any such case for the purpose of offer for sale or solicitation or invitation to buy or subscribe any securities or in the context where its distribution may be constructed as such offer, solicitation or invitation, in any such as except in compliance with any applicable exemption. The distribution of this document in or to persons subject to other jurisdictions may be restricted by law and persons into whose possession this document comes should inform themselves about, and observe, any such restrictions. Any failure to comply with these restrictions of the securities laws of any such jurisdiction.

Any other person who receives this Presentation should not rely or act upon it and should return it immediately to the Company. By accepting this Presentation, the recipient represents and warrants that they are a person who falls within the above description of persons entitled to receive the Presentation. This Presentation is not to be disclosed to any other person or used for any other purpose.

The information contained in the Presentation, which does not purport to be comprehensive, has been provided by the Company's management and has not been independently verified by any of the Company's advisers and may be subject to updating, completion, revision and amendment and such information may change materially at any time without further notice.

Zeus Capital Limited is acting in the provision of corporate finance business to the Company, within the meaning of the Financial Conduct Authority's Conduct of Business Sourcebook ("COBS"), and no-one else in connection with the proposals contained in this Presentation. Accordingly, recipients should note that Zeus Capital Limited is neither advising nor treating as a client any other person and will not be responsible to anyone other than the Company for providing the protections afforded to clients of Zeus Capital Limited under the COBS nor for providing advice in relation to the proposals contained in this Presentation.

While the information contained herein has been prepared in good faith, the Company, Zeus Capital Limited, and their respective shareholders, directors, officers, agents, employees or advisers give, have not given or do not have authority to give, any representations or warranties (express or implied) as to, or in relation to, the accuracy, reliability or completeness of the information in this Presentation, or any revision thereof, or of any other written or oral information made or to be made available to any interested party or its advisers (all such information being referred to as "Information") and liability therefore is expressly disclaimed. Accordingly, the Company, Zeus Capital Limited, and their respective shareholders, directors, officers, agents, employees or advisers do not take any responsibility for, nor will they accept any liability whether direct or indirect, express or implied, contractual, tortuous, statutory or otherwise, in respect of, the accuracy or completeness of the Information or for any of the opinions contained herein or for any errors, omissions or misstatements or for any loss, howsoever arising, from the use of this Presentation.

This Presentation may contain forward-looking statements that involve substantial risks and uncertainties, and actual results and developments may differ materially from those expressed or implied by these statements. These forward-looking statements regarding the Company's intentions, beliefs or current expectations concerning, among other things, the Company's results of operations, financial condition, prospects, growth, strategies and the industry in which the Company operates. By their nature, forward-looking statements involve risks and uncertainties because they relate to events and depend on circumstances that may or may not occur in the future. These forward-looking statements speak only as of the date of this Presentation and the Company does not undertake any obligation to publicly release any revisions to these forward-looking statements to reflect events or circumstances after the date of this Presentation.

Recipients are encouraged to obtain separate and independent verification of information and opinions contained in this Presentation as part of their own due diligence. This Presentation is being delivered to interested parties for information only and upon the express understanding that such parties will use it only for the purpose set out above.

Neither the issue of this Presentation nor any part of its contents is to be taken as any form of commitment on the part of the Company to proceed with any prospective investors. In no circumstances will the Company be responsible for any costs, losses or expenses incurred in connection with any appraisal or investigation of the Company. In furnishing this Presentation which may become apparent.

This Presentation may not be reproduced or redistributed, in whole or in part, to any other person, or published, in whole or in part, for any purpose.

Please note that the information in this Presentation has yet to be announced or otherwise made public and as such it is possible that the information for the purposes of the Criminal Justice Act 1993 or the EU Market Abuse Regulation no.596/2014. Consequently, recipients of such information must not deal or encourage another person to deal in any investment in the Company nor should they base any behaviour on these slides and/or the presentation in relation to an investment in the Company or any connected company which would amount to either insider dealing or market abuse until after such information has been made generally available to the public.

If you are in any doubt about the investment to which this Presentation relates, you should consult a person authorised by the Financial Conduct Authority who specialises in advising on securities of the kind described in this document.



01 —	High	lights
------	------	--------

O2 Financial results

03 Business profile

O4 Strategy and Outlook

YTD September 2023 Financial Highlights

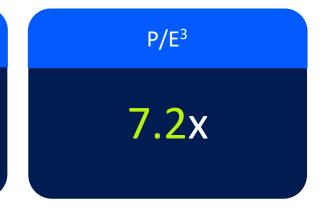
Record Nine Month Results

\$611.7m +16%

YTD September 2022: \$526.7m













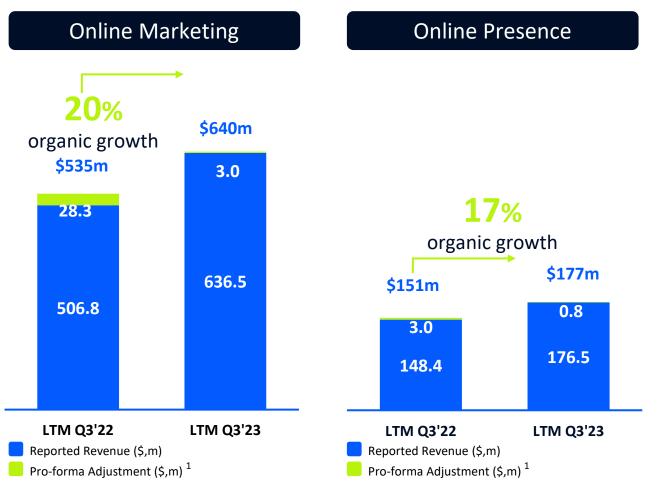


Notes

- (1) Subsidiary Earnings before interest, tax, depreciation, amortisation, non-cash charges and non-core operating expenses
- (2) Cashflow from operations adjusted for exceptional costs incurred and paid during the year and settlement of one-off working capital items from the prior year
- (3) Based on consensus FY23 Adj EPS of 21.10 cents as seen on Nov 10, 2023, and TIG share price as of Nov 10, 2023
- (4) Based on consensus FY23 Adj. Free Cashflow of \$60.4m, and TIG share price as of Nov 10, 2023

19% Group organic revenue growth for LTM Q3 2023

Strong value propositions make for strong growth



Operational KPIs

Online Marketing KPIs ²			
	Q3'22 LTM	Q3'23 LTM	Δ
Visitor Sessions (bn):	4.1	5.6	36%
RPM (\$):	104	97	-7%

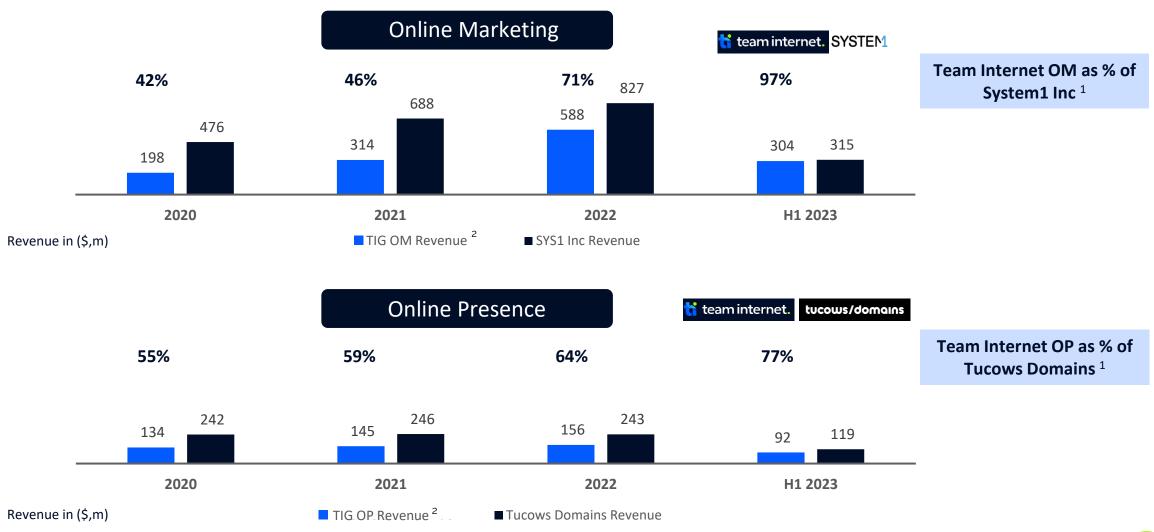
Online Presence KPIs ³			
q	3'22 LTM	Q3'23 LTM	Δ
Total domain years (m):	12.7	14.1	11%
Revenue per year (\$):	10.03	10.81	8%



Note:

- (1) Pro-forma adjustment for acquired revenue, constant currency FX impact and non-recurring revenues
- (2) Based on analysis of c.85% of the search segment which can be adequately and reliably described by this KPI (only Tonic and Parkingcrew)
- (3) Based on analysis of c.86% of this segment which can be adequately and reliably described by this KPI

Closing in on global market leadership in each of our segments





Latest Achievements

Ongoing focus on projects supporting organic growth



Al Powered Domain Search

Testing complete and soft launched within IBS with positive impact on conversion



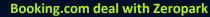
Launch of Adsolutely

Integrating ad feeds into digital space through advanced keyword pairing. All contextual placements are non-disruptive nurturing the website's essence



Klarna as a direct publisher

Fully onboarded to become a direct publisher with Zeropark creating novel opportunities for advertisers with Klarna's 150 million users



TIG will connect high-intent travellers seeking their next getaway directly with booking.com



Shopify add-on

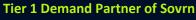
Shopify integration for Voluum has been completed enabling Shopify customers to feed their data into Voluum bolstering their ad, product and page performance



Partnership with Titan

One of group's largest Retail brands OnlyDomains entered into a partnership with Titan to offer customers premium business email with every domain name.





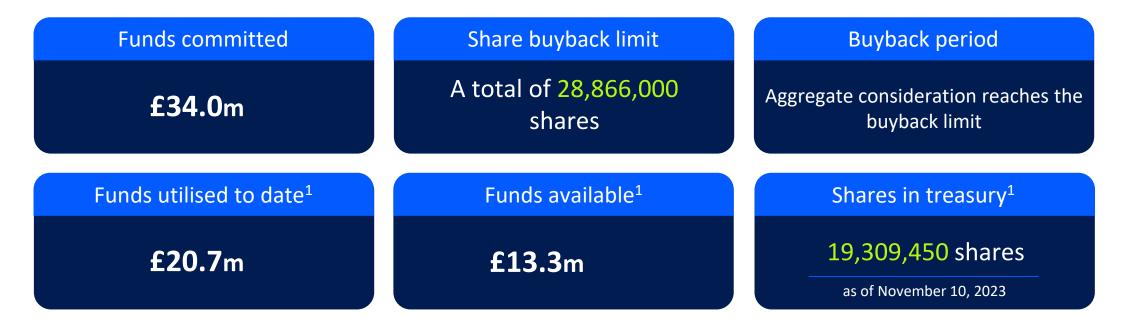
Zeropark upgraded to an exclusive status with Sovrn, a leading publisher technology platform, reaching 500 million active consumers each day





Share Buyback Programme

Capital allocation policy geared towards greater shareholder returns



- Given the cash generative nature of the business the Board considers the Buyback Programme to be in the best interest of all shareholders
- The company has appointed its broker, Zeus Capital, to manage the programme independently of the Company
- More than £20m spent on the program to date, with £13.3m available for the remainder of the program





O1 Highlights

O2 — Financial results

03 Business profile

O4 Strategy and Outlook

Income Statement

(\$, m)	Sep 2023	Sep 2022	% Change
Revenue	611.7	526.7	16%
Cost of Sales	(473.2)	(398.4)	
Net Revenue (Gross Profit)	138.5	128.3	8%
Gross Margin %	23%	24%	
Operating Expenses	(105.2)	(89.4)	18%
Share-Based Payment Expenses	(3.5)	(3.8)	
Operating Profit	29.8	35.1	(15%)
Adjusted EBITDA ¹	68.8	62.0	11%
Depreciation	(2.3)	(2.1)	
Amortisation of intangible assets	(28.1)	(21.1)	
Non-core operating expenses	(5.0)	(6.0)	
Foreign Exchange Gain/(Loss)	(0.1)	6.1	
Share-Based Payment Expenses	(3.5)	(3.8)	
Operating Profit	29.8	35.1	(15%)
Net Finance Costs	(8.8)	(14.1)	
Profit Before Taxation	21.0	21.0	0%
Income Tax Expense	(7.2)	(14.5)	
Profit/(loss) After Taxation	13.8	6.5	112%

- Gross margins remaining stable in each business - product mix shifting with massive growth of Media Buying
- Increased amortisation primarily relates to non-cash charges in respect of 2022 M&A activity
- Non-core operating expenses continue to reduce over time
- Finance costs secured debt refinancing lowered the interest rate from 7% plus 3m EURIBOR to 2.75% above SOFR (USD)

Balance sheet

(\$, m)	Sep 2023	Sep 2022	% Change
Non-Current Assets	345.7	329.8	5%
Current Assets	184.0	178.0	3%
Total Assets	529.7	507.8	4%
Non-Current Liabilities	183.0	40.7	350%
Current Liabilities	199.0	309.6	-36%
Total Liabilities	382.0	350.3	9%
Total Equity	147.7	157.5	-6%
Total Equity and Liabilities	529.7	507.8	4%
(\$, m)	Sep 2023	Sep 2022 ¹	% Change
Gross interest-bearing debt	166.8	142.2	17%
Financial Instruments ²	1.4	0.0	n.m.
Cash	83.7	83.8	0%
Net debt ³	81.7	58.4	40%

Notes:

Net debt increased by USD 23.3m since September 30th due to:

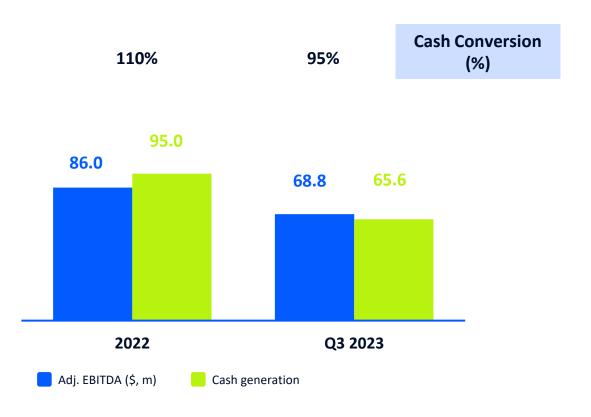
- The Company returning cash to shareholders via a share buyback scheme (USD 20.5m)
- Dividend payment (USD 3.6m)
- Settlement of deferred contingent consideration (USD 17.9m)

⁽¹⁾ Sep 2022 Net Debt figure does not include the Mark-to-Market (MTM) valuations of bond hedges of USD of 5.0m as of 30 September 2022:

⁽²⁾ Represents mark-to-market valuation of interest swaps, which fix the variable interest component of USD 75m of bank deht:

⁽³⁾ Includes gross cash, bank debt, prepaid finance costs and MTM valuation of interest rate swaps

Robust cash conversion





Notes

Cash generation from operations

= 95%

of Adjusted EBITDA

We expect this to continue to normalise nearer to 100% over the remainder of the year

Adjusted Cashflow Bridge:	2023	2022
Cashflow from operations	54.4	58.4
Exceptional costs	5.1	5.4
Settlement of working capital items	6.0	1.2
Adj. cashflow from operations	65.6	65.0
Adjusted EBITDA*	68.8	62.0
Adjusted Cash Conversion %	95%	105%
Income tax paid	(4.3)	(4.4)
Purchase of PPE	(1.7)	(0.6)
Purchase of intangible assets	(6.7)	(3.6)
Payment of lease liability	(1.1)	(1.6)
Interest paid	(9.0)	(7.0)
Adj. free cashflow	42.8	47.8
Adjusted Free Cash Conversion %	62%	77%

¹⁾ Adjusted Cash Conversion is defined as Adj. Cashflow from Operations divided by Adj. EBITDA



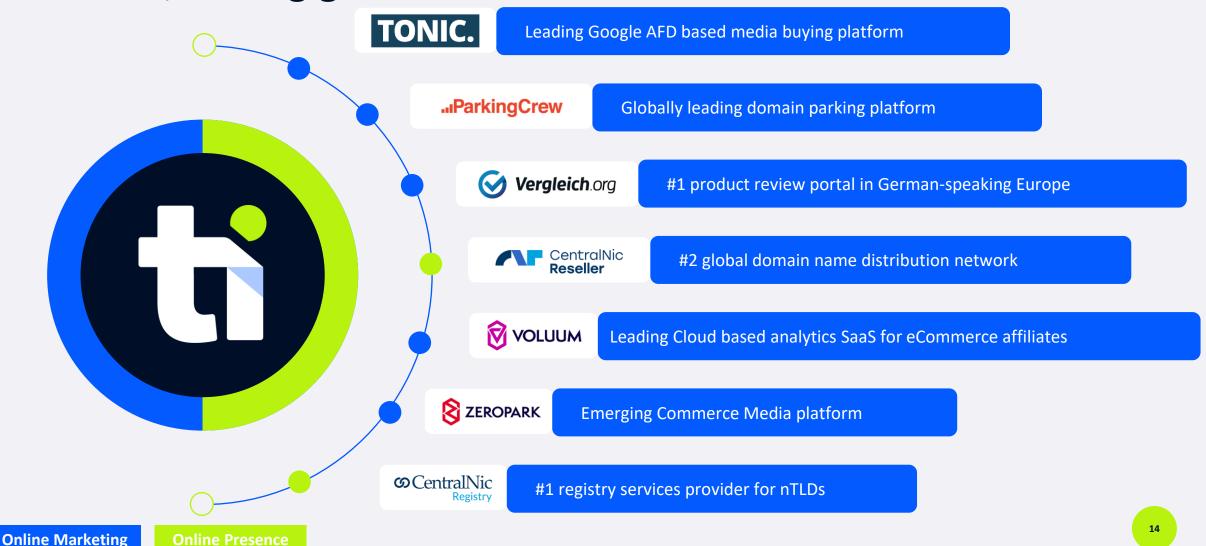
O1 Highlights

O2 Financial results

03 — Business profile

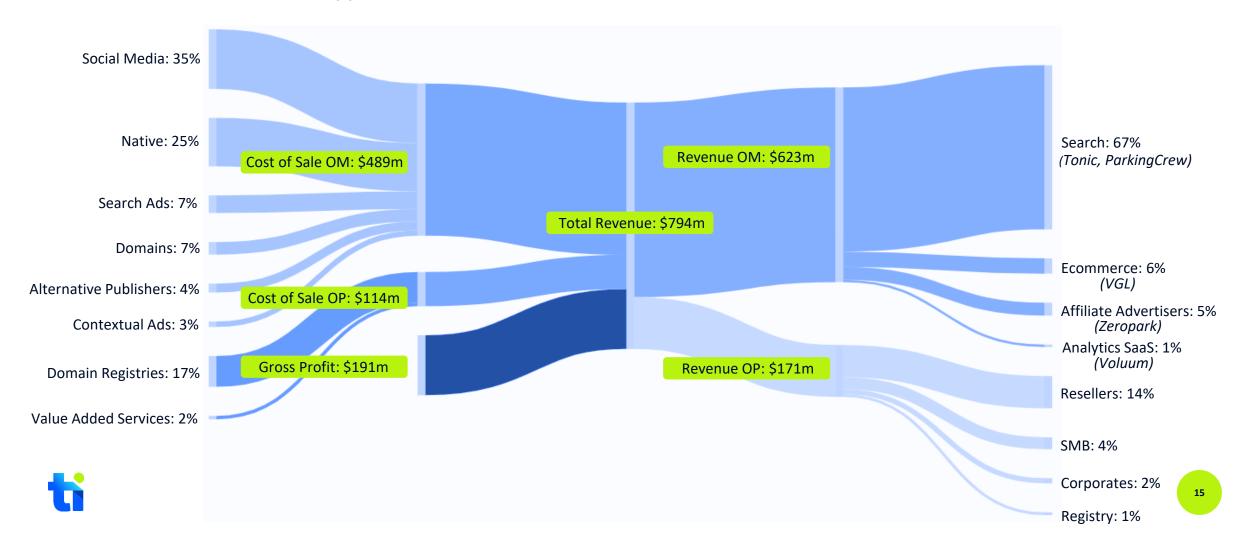
O4 Strategy and Outlook

Team Internet holds leading positions in select niche markets, driving great results



Team Internet creates a vibrant, symbiotic ecosystem, connecting a vast supply with substantial demand

PF LTM H1 '23 value flows, Sankey presentation



TONIC.

Qualifies and monetises referral traffic globally



Story

Launched in 2016, TONIC. considers itself as one of the leading monetisation platforms for a wide range of traffic supply partners around the globe



TONIC. is the best traffic monetisation platform for partners - driven by technological leadership, trust and innovative power



TONIC. connects all user requirements by providing highly relevant services and products in a sustainable environment



- Highest payouts through high quality traffic
- Enhanced data and API services enabling marketers to optimise their campaigns in real-time
- Trusted partner relations and high compliance standards



315+ million unique visitors a month



258,000 campaigns



Serving ads in 160+ countries

Supply Demand



Tab@la



facebook



Google

yahoo!



Competitive Landscape



SYSTEM











Example implementations

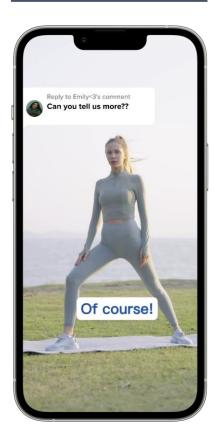
Native Flow



Search Flow



TikTok Flow





...ParkingCrew

Turning your domains into profit



Launched in 2011 in Munich, ParkingCrew monetises type-in traffic for thousands of domain investors globally



Empower domain investors to effortlessly monetise their portfolios through accessible and user-centric solutions



Transform unused domains into valuable assets



- High revenue shares for partners due to low overhead costs
 a result of extensive automation
- Enhanced template and keyword optimisation
- Personal assistance from industry experts



354 million domain registrations across all TLDs



32+ million active domains on ParkingCrew



305 million visitors monthly

Supply

Demand

traffic.club









yahoo!

Competitive Landscape









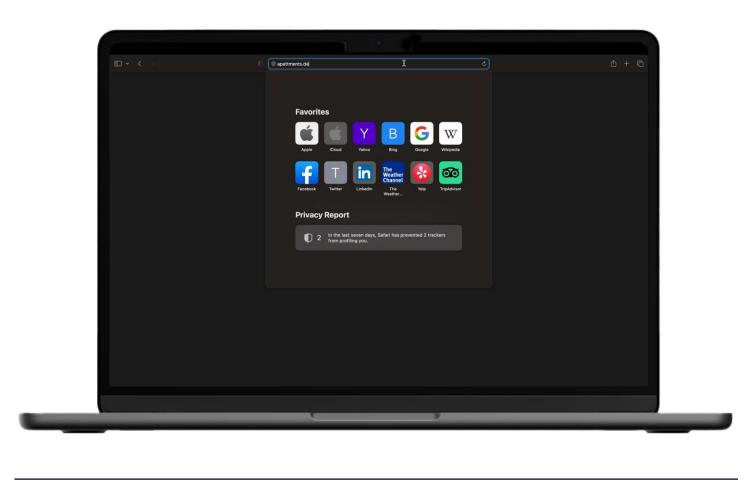


...ParkingCrew

Example implementations

Mobile Flow







Adsolutely

Product Differences and Traffic Flow



AI based keyword selection optimized for highest value



Redirected to related terms and ad page



3-Click-Model with ads only experience



Higher Clickthrough Rates (CTR)



ADSOLUTELY PLACEMENT

The keyword box is integrated on the publishers content page. Keywords are created according to the content. Once clicked the user is redirected to a parked page.



PARKED PAGE / RELATED TERMS

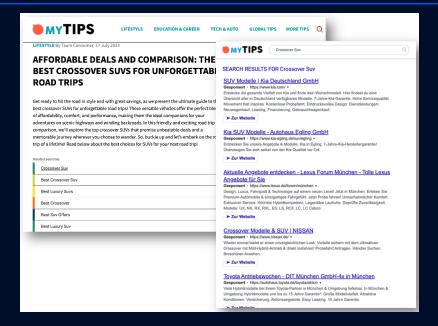
The related terms consist of topics that further qualify the interest of the user.





Related Search on Content (pagehub)

- Google selects and displays search terms related to content
- Search ads are displayed on the page itself
- 2-Click-Model with ads and organic search results
- Lower CTR but larger advertiser base (higher Earnings per-click)





O1 Highlights

O2 Financial results

03 Business profile

04 — Strategy and Outlook

Strategic priority: creating a virtuous circle



Organic growth

- New customer wins
- Growing existing customers, and crossselling our services
- Launching new products and contracting with new suppliers

Focused bolt-on M&A

- Targets matching our own recurring revenue and cash generation
- Share buybacks as a benchmark for acquisition cashflow return on investment

Operating leverage

- Achieve cost savings in future periods by continuing our integrations
- We expect operational gearing to continue to enhance margins as the Group scales

Competitive cost of capital

- Buyback equity from free cashflow
- Retain Net Debt / EBITDA ratio of < 2 and interest coverage of > 5x

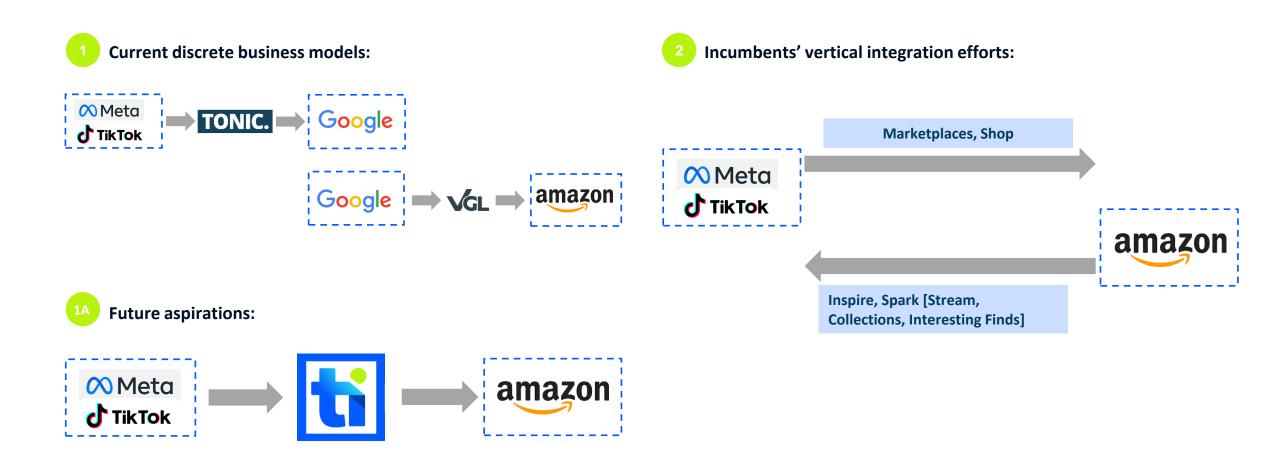




How will Team Internet look in the next 10 years?



Social Commerce Vision: \$80bn TAM according to McKinsey¹





Comes with:

- 10+ years of online advertising experience
- Type-in traffic monetisation expertise
- Media buying expertise
- Advanced media buying algorithms

Expands in:

- Product Listing Ads (PLA)
- Retail Media
- Media buying expertise transfer to Zeropark

Drive high intent customers to leading online and household brands and local merchants.

Financials:

Consideration: \$2.4m

FY22 Revenue:

\$2.7m

FY22 Gross Profit:

\$1.1m

FY22 EBITDA:

\$0.7m



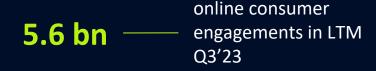
Team Internet recap

Helping online consumers make informed choices

- A leading global internet solutions company, operating in two highly attractive markets: high-growth digital advertising (Online Marketing segment) and domain name management solutions (Online Presence segment)
- Our segments include:
 - Online Marketing: creating privacy-safe and AI generated online consumer journeys that convert general interest online media users into confident high conviction consumers through advertorial and review websites
 - O Online Presence: a critical constituent of the global online presence and productivity tool eco system, where we serve as the primary distribution channel for a wide range of digital products;

Outlook

- O The Directors are confident in the Group's strategic investments in innovation, integration, and global expansion, anticipating performance at least in line with current market expectations for the year.
- O With high cash reserves, strong operating cash generation, and committed credit facilities, the Company is fully funded to execute its strategy to simultaneously invest in the future and return cash to shareholders



Thank you



Glossary of Terms

Adtech

An umbrella term for advertising technology

Artificial Intelligence or 'Al'

The theory and development of computer systems able to perform tasks normally requiring human intelligence, such as visual perception, speech recognition, decision-making, and translationbetween languages

Cost Per Click or 'CPC'

The price paid for each click in pay-per-click (PPC) marketing campaigns

Cost Per Thousand or 'CPM'

A marketing term that refers to the cost that an advertiser pays per one thousand advertisement impressions on a web page

Country Code Top-Level Domain or 'ccTLD'

An internet Top-Level Domain generally used or reserved for a country, a sovereign state, or a dependent territory e.g. .uk, .jp

Domain Name Registrar

An organisation or commercial entity that manages the reservation of internet domain names

Domain Name System or 'DNS'

A hierarchical distributed naming system for computers, services, or any resource connected to the internet or a private network

Domain Years

Number of domain years sold (number of domains x number of years). Used instead of number of domains as occasionally customers register or renew domain names for multiple years

Registry Operator

An entity that maintains the database of domain names for a given Top-Level Domain and generates the zone files which convert domain names to IP addresses. It is responsible for domain name allocation and technically operates its Top-Level Domain, sometimes by engaging a Registry Service Provider

Registry Service Provider

A company that performs the technical functions of a TLD on behalf of the TLD owner or licensee. The registry service provider keeps the master database and operates DNS servers to allow computers to route internet traffic using the DNS

Revenue Per Thousand or 'RPM'

A marketing term that refers to the revenue generated per one thousand advertisement impressions on a web page

Top-Level Domain or 'TLD'

The suffix attached to internet domain names e.g. .com, .net

Visitor Sessions

Number of times a domain was viewed



Appendix



In Online Marketing, Team Internet helps online consumers make informed choices – an evergreen purpose





Consumers on social media are run through brief consumer guides before being referred to a recommended merchant

Social media user experience:



Team Internet places ads for broad categories on social media or native content networks, in this example on Facebook¹. If an online consumer is interested in the category, they click on the ad.

Fastest Internet Plans In US

Peastest Internet Plans In US

people who use the internet are now feeling "the need for the wide and large usage of orline streaming services, like the ware demanding truly high speed internet services in homes law are demanding truly high speed internet service. Seniors Business Internet Service Providers in Monroe

Seniors Business Internet Service Providers Near Monroe

Cloud Managed Service For Seniors

Senior Business Tv Internet And Phone Providers in United States

An online consumer is then forwarded an advertorial website where the online consumer learns what it needs and clicks on a link for a more specific category.



The online consumer is then presented related search terms to further close in on their intent.



The online consumer is then shown the ad most relevant to the online consumer's intent. Once the consumer clicks Team Internet is paid.



The online consumer then arrives on the offering of the most relevant vendor, in this instance T-Mobile².

05

01

02

03

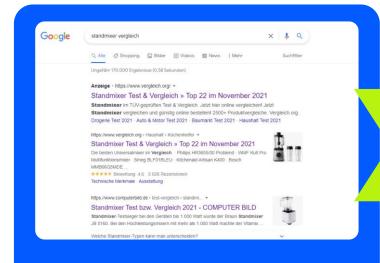


04



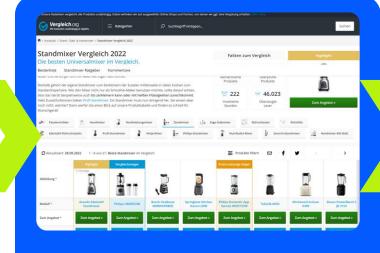
Search engine users are directed to review websites before buying the product of their choice at an ecommerce partner

Search engine user experience:



Team Internet places ads for product categories on search engines. Due to a vast inventory of high-quality product review content, Team Internet would also appear high in the organic search ranking.

01



The online consumer is then presented a choice of relevant products where we identify the best, the most affordable, the best price-quality and bestseller products – consumers are typically happy to adopt one of these four strategies.

02



The online consumer then clicks out to the merchant with the offer that comes closest to their intent or need. When the consumer checks out of the ecommerce partner's site, Team Internet is paid.

03

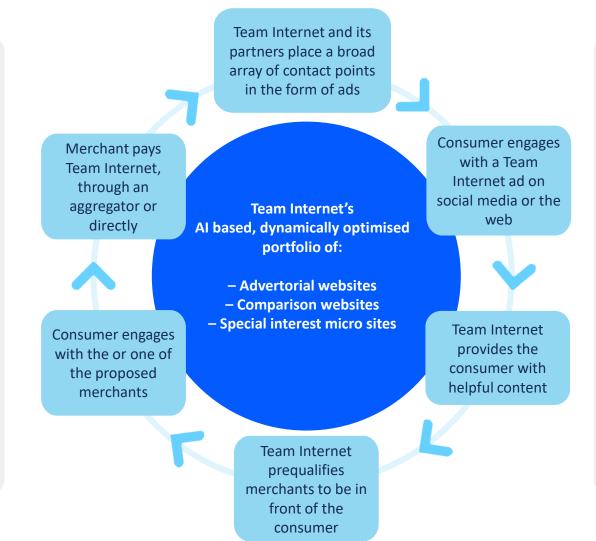


Online consumers value the noise reduction and privacy – value is captured through commercial alliances

Value Creation

Online consumers:

- Only see the most relevant ads
- Never see malicious ads
- Only proceed if they interact (no auto forwarding / redirecting)
- Have more information to make a confident, informed choice
- Remain private as no third-party data is collected or shared



Value Capture

Merchants:

- Appreciate the preinformed, high intent online consumers who convert more frequently and return goods less often
- Increase their reach to media outside the media buying domain
- Pay a fee for the referral or a commission for a completed transaction



In Online Presence, Team Internet is a leading distribution channel for domains and one-stop shop for their users

